23abc123abc123abc123abc123 & PRINTABL GITAL 3a b c 1 32 Interactive binders in 2022 9/26/2022 Tuesday September 8 September Monday 4 different levels! sunny 2 1 Wednesday 8 q 3 5 6 warm GREETINGS 12 15 16 HE SEASON IS Brokenik (10 | | 22 23 DAYS OF SCHOOL TEMPERATURE KEY Who is here today? డ్డ 6 C 9 Google 2 3a డ్డ Today is... The month is... Slides 6 8 The date is... and 8 డ్డ Boom The year is... 8 Cards! CREATED BA: LEVCH FACH FACH FOR VG VILLEW

WHAT'S INCLUDED ...

PRINTABLE MATERALS



The date is...

BULLETIN BOARD KIT



4 levels of interactive binders

DIGITAL MATERALS





CREATED BY: TEACH LVV AUTISM

DIGITAL VERSIONS

GOOGLE SLIDES BOOM CARDS INTERACTIVE PDF



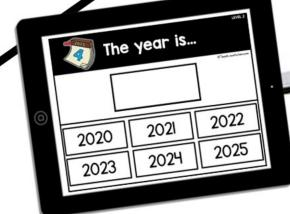




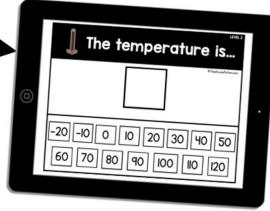
DETERMINE THE DAY, MONTH, AND YEAR

FIND OUT THE WEATHER

SELECT THE TEMPERATURE AND SEASON





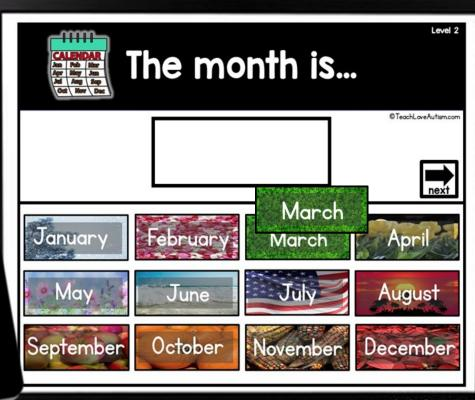




CREATED PY: TEACH L♥ V8 AUTISM

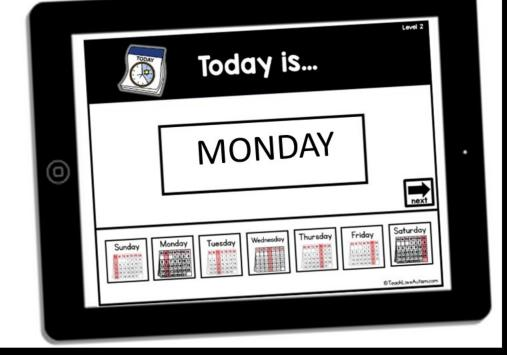
2 LEVELS





DRAG AND DROP OR TYPE IN THE ANSWERS





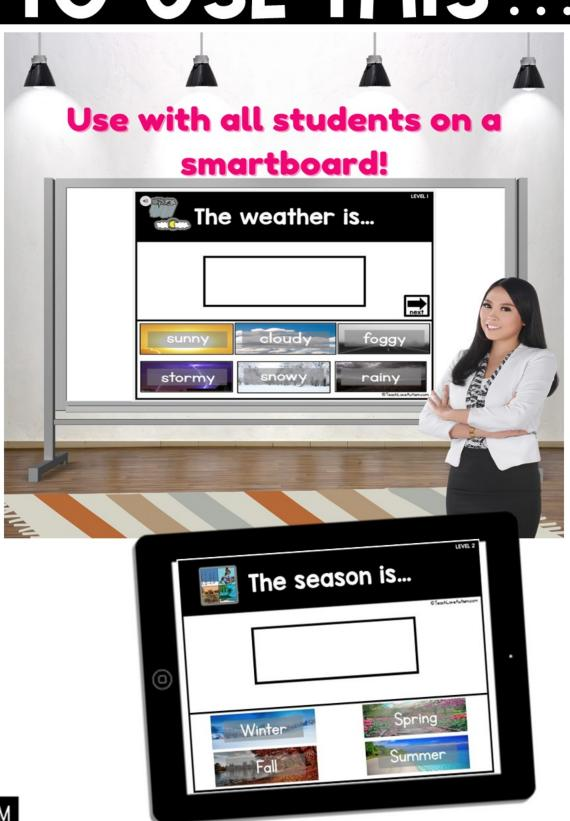
HOW TO USE THIS ...

-With the whole class as a daily lesson.

-Individually as morning work

-Assign during virtual learning on BOOMS website

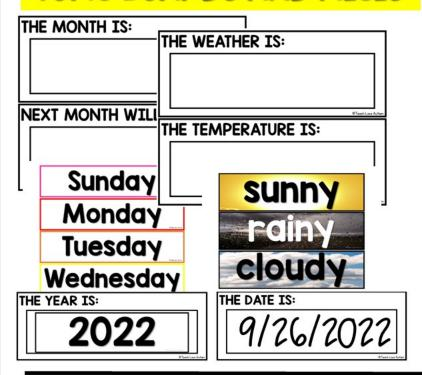
-Provide families with links to use!



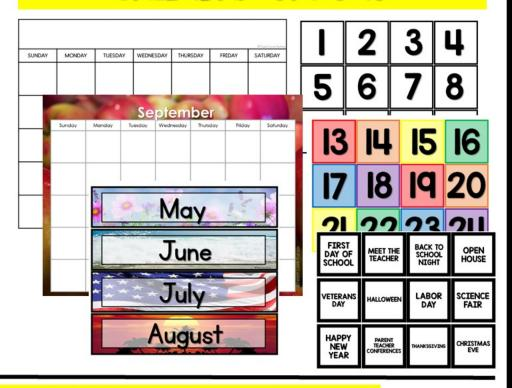
CREATED PY: TEACH L♥V8 AUTISM

MORNING MEETING BULLETIN BOARD ...

TOPIC BOARDS AND PIECES



CALENDAR OPTIONS




BULLETIN BOARD HEADERS







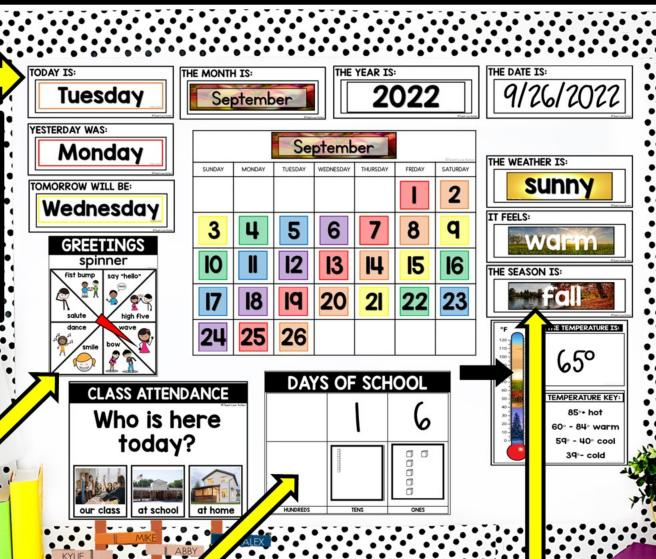
EXTRA ACTIVITIES



LOTS OF GREAT FEATURES!



Materials are
easy to
manipulate by
a student or
teacher on a
bulletin board



Use Velcro or dry erase to fill in the answers!

Real photos to increase engagement and promote age appropriate content

CREATED BY: TEACH L♥V8 AUTISM


WHAT'S INCLUDED ...

4 LEVELS of printable binders!

Level I: errorless



Level 3: multiple choice in text



Level 2: multiple choice with visuals




Level 4: word bank and writing



BINDERS TO WORK ON:

INCLUDED IN EACH LEVEL

Days of the Week
Months of the Year
Year in Numerals
Weather
Temperature
How it Feels
Seasons




STORE IN BINDERS



Easy to prep for each student and reuse each day!

HOW TO USE THIS ...

- -With the whole class as a daily lesson.
 - -Individually as morning work
- -Provide for work with an instructional aide.
- -Use with students with AAC devices!
 - -Writer and non-writer versions!



YOU MIGHT ALSO LIKE...

CLICK ON ANY IMAGE TO GO TO THE PRODUCT!

